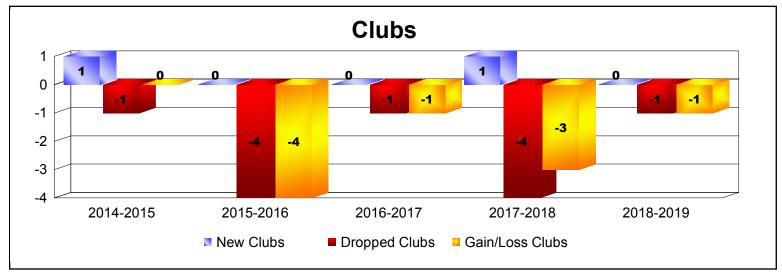
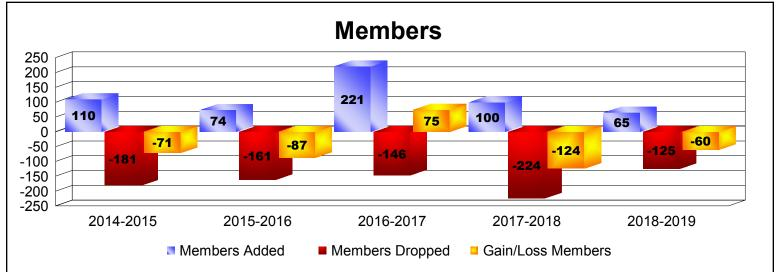
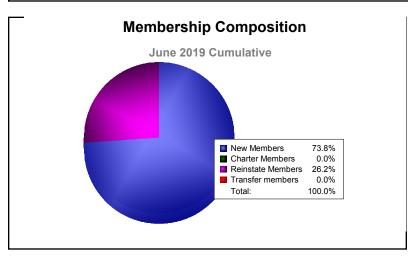
District F 3

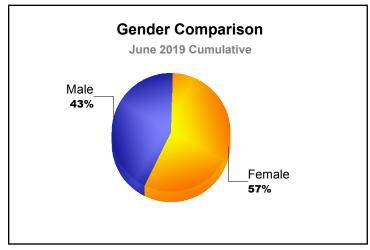
As of June 2019 Cumulative

Year	New Clubs	Dropped Clubs	Gain/ Loss Clubs	New Members	Charter Members	Reinstate Members	Transfer Members	Total Member Added	Total Members Dropped	Gain/ Loss Members
2014-2015	1	-1	0	71	32	4	3	110	-181	-71
2015-2016	0	-4	-4	66	1	7	0	74	-161	-87
2016-2017	0	-1	-1	173	6	37	5	221	-146	75
2017-2018	1	-4	-3	53	29	17	1	100	-224	-124
2018-2019	0	-1	-1	48	0	17	0	65	-125	-60
Average	0	-2	-2	82	14	16	2	114	-167	-53









MBR0065 Page 1 of 1 10/3/2019 3:07:36PM